
This article was downloaded by:[Bochkarev, N.] On: 18 December 2007 Access Details: [subscription number 788631019] Publisher: Taylor & Francis Informa Ltd Registered in England and Wales Registered Number: 1072954 Registered office: Mortimer House, 37-41 Mortimer Street, London W1T 3JH, UK



Astronomical & Astrophysical Transactions

The Journal of the Eurasian Astronomical Society

Publication details, including instructions for authors and subscription information: http://www.informaworld.com/smpp/title~content=t713453505

Spectrophotometry of giant extragalactic regions of ionized hydrogen in dwarf galaxies of M81 galaxy group

Yu I. Izotov ^a; N. G. Guseva ^a; I. D. Karachentsev ^b; V. E. Karachentseva ^c ^a Main Astronomical Observatory, Academy of Sciences of the Ukraine, Kiev, USSR

^b Special Astrophysical Observatory, Academy of Sciences of the UKraine, Kiev, USSR

^c Astronomical Observatory of the Kiev State University, Kiev, USSR

Online Publication Date: 01 January 1992

To cite this Article: Izotov, Yu I., Guseva, N. G., Karachentsev, I. D. and Karachentseva, V. E. (1992) 'Spectrophotometry of giant extragalactic regions of ionized hydrogen in dwarf galaxies of M81 galaxy group', Astronomical & Astrophysical Transactions, 1:4, 283 - 293

To link to this article: DOI: 10.1080/10556799208230529 URL: <u>http://dx.doi.org/10.1080/10556799208230529</u>

PLEASE SCROLL DOWN FOR ARTICLE

Full terms and conditions of use: http://www.informaworld.com/terms-and-conditions-of-access.pdf

This article maybe used for research, teaching and private study purposes. Any substantial or systematic reproduction, re-distribution, re-selling, loan or sub-licensing, systematic supply or distribution in any form to anyone is expressly forbidden.

The publisher does not give any warranty express or implied or make any representation that the contents will be complete or accurate or up to date. The accuracy of any instructions, formulae and drug doses should be independently verified with primary sources. The publisher shall not be liable for any loss, actions, claims, proceedings, demand or costs or damages whatsoever or howsoever caused arising directly or indirectly in connection with or arising out of the use of this material.

Astronomical and Astrophysical Transactions, 1992, Vol. 1, pp. 283–293 Reprints available directly from the publisher. Photocopying permitted by license only

SPECTROPHOTOMETRY OF GIANT EXTRAGALACTIC REGIONS OF IONIZED HYDROGEN IN DWARF GALAXIES OF M81 GALAXY GROUP

YU I. IZOTOV, N. G. GUSEVA

Main Astronomical Observatory, Academy of Sciences of the Ukraine, Kiev, 252127 USSR

I. D. KARACHENTSEV

Special Astrophysical Observatory, Academy of Sciences of the USSR, Nyzhny Arhyz, 357147 USSR

and

V. E. KARACHENTSEVA

Astronomical Observatory of the Kiev State University, Kiev, 252053 USSR

(13 February 1991)

The results of spectrophotometric study of 9 giant extragalactic HII regions in M81 group are presented. The physical conditions and chemical composition of gas in studied HII regions are determined. The observed differences between heavy element abundances determined from data in optical and far infrared + radio ranges are shown to be due to the radiation in radio and far infrared ranges, generated in different galaxy regions.

KEY WORDS Giant HII regions, dwarf galaxies.

1. INTRODUCTION

Some giant regions of ionized hydrogen, observed in irregular galaxies of M81 group are characterized by properties of blue compact dwarf galaxies (BCDGs) with intensive star formation processes. If anything, galaxies VII Zw 403 and NGC 2366 are classified as blue compact dwarf galaxies (Tully *et al.* (1981), Kennicutt *et al.* (1980), Andreasian *et al.* (1986)). The common properties of BCDGs are low luminosities ($M_B \approx -13^m \div -17^m$), high ultraviolet excesses ($U-B \approx -0^m \cdot 6$), which are caused by powerful bursts of star formation, high gas content ($10 \div 50\%$), low masses ($10^8 \div 10^9 M_{\odot}$), and low heavy element abundances ($Z/Z_{\odot} = 1/40 \div 1/2$) (Kunth (1987, 1988)). Recently, the most heavy element deficient blue compact dwarf galaxy SBS 0335–052 from the Second Byurakan Survey was observed by Izotov *et al.* (1989). The oxygen abundance in SBS 0335–052 is equal to only 1/77 of solar value.

The simplicity of BCDGs structure permits us to do the model calculations of their origin and evolution (Izotov (1989), Silk *et al.* (1987), and chemical evolution of matter (Dufour (1986), Kunth (1987), Lequeux *et al.* (1979)).

Nearly 5% of the blue compact dwarf galaxies probably lack of late population stars (Kunth *et al.* (1988), Loose and Thuan (1986)). This result is explained by BCDG's evolutionary youth.

The observations of BCDG's in the far infrared range show that the mass ratio of dust to gas in blue compact dwarf galaxies is 10-100 times lower than the heavy element abundance that is determined from the spectrophotometric observations in the optical range (Gondhalekar *et al.* (1986), Kunth and Sevre (1985)).

The radiocontinua of BCDG's are characterized by a small slope (Klein *et al.* (1984)) and are caused mainly by thermal radiation of ionized gas. Note, that BCDG's are visible as compact star-like objects without a distinct surrounding shell. A special interest is to investigate the characteristics of star-forming HII-regions embedded in the body of low surface brightness (LSB) irregular dwarf galaxies (see for example, the paper of Hunter and Hallagher (1985)). For large sample of LSB "magellanic" irregular dwarfs, the global mean characteristics are: $\langle M_B \rangle \sim -15^m$, $\langle A_{25} \rangle \sim 6 \text{ kpc}$, $\langle B-V \rangle \sim +0.4$, $\langle U-B \rangle \sim -0.15$, $\langle M_H/M_T \rangle \sim 0.25$, so, these galaxies are redder than typical BCDG's. In comparison of BCDG's objects, LSB dwarf galaxies are practically undetected in IR (Karachentseva (1990)).

In this paper, we presented the results of spectrophotometric study of 9 giant extragalactic HII regions in 7 dwarf galaxies of M81 group. A comparison is made with data, which are determined by other authors in optical, far infrared and radio ranges.

2. OBSERVATIONS AND DATA REDUCTION

The spectrophotometric observations were conducted in the periods of 8-11 December, 1986, and 27-31 October, 1987, on the 6-meter telescope with use of the 1024-channel IPCS, of the Special Astrophysical Observatory of the USSR Academy of Sciences. The spectral resolutions for these two periods were 5 and 10 Å respectively. All reductions were carried out by the standard method, which is used in the observation processing on IPCS.

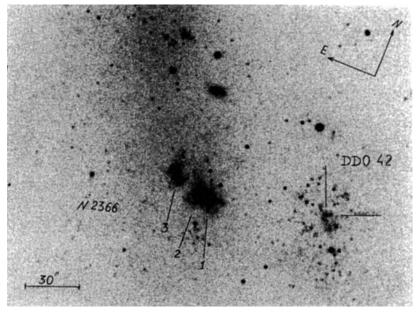
The images of the observed HII regions, obtained in prime focus of the 6-meter telescope, are shown on Figures 1–6.

The correction of emission line intensities for the extinction was made using normal reddening law (Whitford (1958)). The line intensities were corrected for the underlying stellar absorption according to McCall *et al.* (1985).

The corrected line intensities, as well as the extinction coefficients and equivalent widths of H_{β} line, are presented in Table 1.

3. PHYSICAL CONDITIONS AND CHEMICAL COMPOSITIONS IN HII REGIONS

In those HII regions where the line [OIII] $\lambda 4363$ Å was observed, the electron temperatures T_e were determined by using the line intensity ratio [OIII]



Figures 1-6 Images of the observed HII regions. 1) NGC 2366 and DDO 42, 2) VII Zw 403, 3) UGC 4483, 4) UGC 5423, 5) Holmberg II, 6) IC 2574. The reproductions are made from the plates obtained with the 6-meter telescope in B-system.

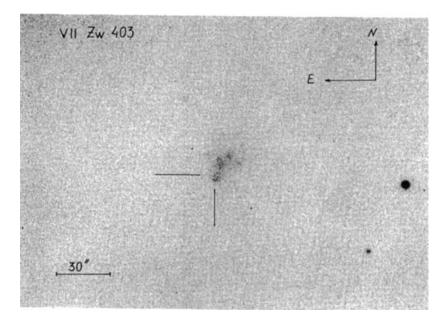


Figure 2 See legend (Fig. 1)

YU I. IZOTOV ET AL.

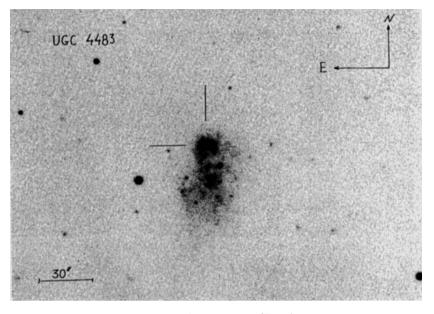


Figure 3 See legend (Fig. 1)

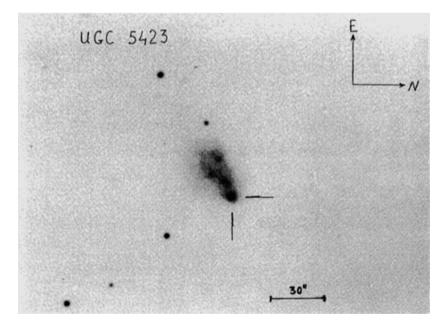


Figure 4 See legend (Fig. 1)

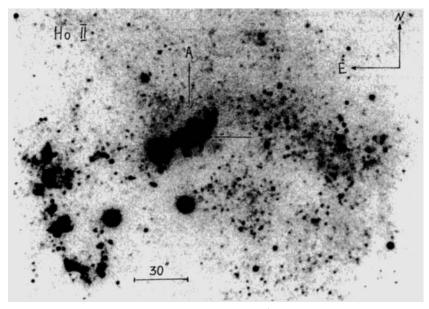


Figure 5 See legend (Fig. 1)

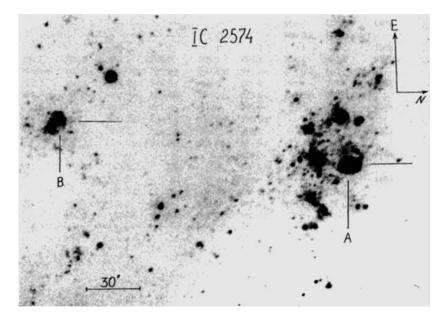


Figure 6 See legend (Fig. 1)

Lines	λο	NGC 2366 reg. 1	NGC 2366 reg. 2	NGC 2366 reg. 3	V11Zw 403	UGC 4483	DDO 42	UGC 5423	Ho II reg. A	IC 2574 reg. A
[011]	3727	0.425 ±0.030	0.653 ±0.202	1.912 ±0.263	0.918 ±0.112	1.017 ±0.170	4.042 ±1.028	2.337 ±0.975	2.865 ±0.707	1.540 ±0.477
H12	3754	0.045 ±0.005		_		_	_	_	_	
H11	3777	0.060 ±0.008		_		_				
H10	3798	0.060 ±0.009	_		-				_	
H9	3835	0.055 ±0.008	_			_			_	
[NeIII]	3869	0.501 ±0.036	0.316 ±0.082	0.320 ±0.050	0.181 ±0.039	0.080 ±0.012	0.390 ±0.108	_	0.378 ±0.024	0.768 ±0.131
Hel + H8	3889	0.130 ±0.018	0.097 ±0.022	0.184 ±0.036	0.253 ±0.054	0.207 ±0.028		_	0.226 ±0.040	
[NeIII] + H7	3968	0.274 ±0.014	0.228 ±0.059	0.146 ±0.033	0.136 ±0.026	0.119 ±0.014	0.144 ±0.011	0.137 ±0.019	0.248 ±0.078	
HeI	4026	0.027 ±0.003						20.017		
H_{δ}	4102	0.275 ±0.011	0.228 ±0.043	0.266 ±0.028	0.196 ±0.026	0.230 ±0.019	0.203 ±0.025		0.336 ±0.067	
Н _ү	4340	0.428 ±0.036	0.494 ±0.035	0.469 ±0.029	0.468 ±0.024	0.487 ±0.037	0.426 ±0.032	0.468 ±0.028	0.373 ±0.029	0.578 ±0.127
[0111]	4363	0.223 ±0.027	0.152 ±0.018	0.081 ±0.012	0.085 ±0.007	0.085 ±0.015				
HeI	4472	0.054 ±0.001	0.047 ±0.009						_	
[ArIV] +HeI	4711	0.030 ±0.007	0.055 ±0.016			_				
[ArIV]	4740	0.027 ±0.002	0.029 ±0.009			_				
н _β [ОШ]	4861 4959	1 2.196	1 1.965	1 1.745	1 1.201	1 0.996	1 1.848	1 0.989	1 1.261	1 2.069
[0111]	5007	±0.062 8.172	±0.216 4.692	±0.119 4.783	±0.015 5.268	±0.010 3.414	±0.216 5.481	±0.034 3.647	±0.049 3.122	±0.051 5.914
HeI	5876	±0.065 0.141	±0.845	±0.615 0.031	±0.541 0.039	±0.585 0.195	±0.663 0.089	±0.399	±0.190 0.271	±0.314
H _α	6563	±0.023 2.760 ±0.085	_	±0.011 2.670 ±0.560	±0.006 2.873	±0.085 2.653	±0.011 2.440	2.859	±0.068 2.859	2.859
[SII]	6717	±0.085 0.049 ±0.008	_	± 0.360 0.016 ± 0.004	±0.450	±0.595	±0.457 0.067 ±0.012	±0.490	±0.002	±0.001
[SII]	6731	0.031 ±0.006	_	± 0.004 0.008 ± 0.001		_	± 0.012 0.042 ± 0.007			
С _н		0.332 ±0.056	1.012 ±0.192	1.274 ±0.293		0.676 ±0.097	±0.007 1.867 ±0.271	— 0.846 ±0.130	0.878 ±0.123	1.255 ±0.103

Table 1 The intensities of spectral lines

 $(\lambda 4959 + 5007 \text{ Å})/[OIII]\lambda 4363 \text{ Å}$ (Aller (1984)). In HII regions of DDO 42, UGC 5423, Ho II, IC 2574 the line [OIII]\lambda 4363 Å was not detected. The electron temperatures T_e in these objects were determined from the empirical relation between T_e and total oxygen line intensities {[OII]\lambda 3727 Å + [OIII](\lambda 4959 + 5007 Å)}/H_6 (Pagel *et al.* (1979)).

To derive the electron concentrations N_e , the line intensity ratios [SII] $\lambda 6717/6731$ Å were drawn (Aller (1984)).

The ionic concentrations in HII regions were obtained from the relations cited in (Aller (1984)), and are shown in the Table 2 jointly with T_e and N_e .

Finally, the heavy element abundances are calculated using the correction factors (Zamorano and Rego (1985, 1986), Lequeux et al. (1982)):

$$\frac{O}{H} = \frac{O^+ + O^{2+}}{H^+},$$
 (1)

$$\frac{Ne}{H} = \frac{Ne^{2+}}{H^+} \frac{1}{1.2 O^{2+}/O - 0.2},$$
(2)

$$\frac{S}{H} = \frac{S^{+}}{H^{+}} \frac{O}{O^{+}},$$
(3)

$$\frac{Ar}{H} = \frac{Ar^{2+} + Ar^{3+}}{H^+} \frac{He}{He^+},$$
 (4)

The heavy element abundances are presented in Table 2, along with the effective temperatures of ionizing radiation T_* , derived from the relation (Campbell (1988)):

$$\log T_* = -0.177 \log \frac{O}{H} + 4.019.$$
(5)

One can see from the Table 2 that the oxygen abundances in studied HII regions are 3-10 times lower than that in Galaxy, and are typical for the blue compact dwarf galaxies. The upper limits of the temperatures of ionizing radiation are equal to $T_* = (4.5-5.9) \cdot 10^4$ K, and correspond to the temperatures of 03-05 type stars.

4. THE COMPARISON OF HII REGION PROPERTIES, DERIVED FROM OBSERVATIONS IN OPTICAL, FAR INFRARED, AND RADIO RANGES

Using the flux densities in HI line 21 cm for the observed galaxies presented in the paper (Huchtmeier and Richter (1986)), one can obtain the mass of neutral hydrogen M_H/M_{\odot} (Davis and Seaquist (1983)):

$$\frac{M_{\rm H}}{M_{\odot}} = 2.356 \cdot 10^5 F_{\rm HI} d^2, \tag{6}$$

where F_{HI} is the flux density in units $Jy \cdot km \cdot s^{-1}$, d is the distance to the galaxy in Mpc. For the galaxies of M81 group, we adopted the value d = 3.6 Mpc (Sandage and Tammann (1976)).

	NGC2366 reg. 1	NGC2366 reg. 2	NGC2366 reg. 3	VII Zw 403	UGC4483	DD0 42	UGC5423	Ho II reg. A	IC2574
			>					5	
Те, К	18,407	19,027	14,053	14,430	17,389	11,643	10,000	10,400	11,342
n_e , cm ⁻³	100	100	100	100	100	100	100	100	100
0 ⁺ /H ⁺	2.10E-6	2.95E-6	2.05E-5	9.08E-6	5.84E-6	8.49E-5	8.98E-5	9.35E-5	3.57E-5
$0^{2+}/H^{+}$	5.23E-5	3.92E-4	6.29E-5	6.24E-5	3.01E-5	1.25E-4	1.26E-4	1.05E-4	1.46E-4
Ne ⁻	7.14E-6	4.15E-6	9.45E-6	4.94E-6	1.31E-6	2.14E-5	Į	3.15E-5	4.62E-5
$\frac{Ar^{3+}}{H^{+}}$	4.76E-8	1	2.27E-8		ł	ł	1	1	
$12 + \log \frac{O}{H}$	7.74	8.60	7.92	7.85	7.56	8.32	8.33	8.30	8.26
$12 + \log \frac{Ne}{H}$	6.87	6.62	7.13	6.76	6.52	7.62	I	7.86	7.78
$12 + \log \frac{S}{H}$	6.09	ł	4.96	1	I	5.59	Į	I	1
$12 + \log \frac{Ar}{H}$	5.43	ŀ	ł	1	ł	ł	Į	i	ł
T* 11	59,300	ŀ	55,100	56,700	ł	46,800	46,600	1	1

Table 2 The heavy element abundances in the HII regions

290

YU I. IZOTOV ET AL.

Objects	F _{HI}	S ₁₂	S ₂₅	S ₆₀	S ₁₀₀
UGC 4483	3.1	-			
UGC 5423	2.8	< 0.273	< 0.248	0.538	<1.03
NGC 2366	297	<0.248	0.728	3.28	4.38
VII Zw 403	14.6				
IC 2574	359.7	< 0.302	< 0.248	1.09	2.55
Ho II		<0.248	<0.248	1.14	2.73

Table 3 The flux densities of galaxies in radio and far infrared ranges

Four galaxies, which were observed in the optical range, were detected by IRAS satellite. The flux densities for these galaxies in radio and far infrared ranges are presented in Table 3. Here S_{12} , S_{25} , S_{60} and S_{100} are flux densities in Jy at wavelengthes 12, 25, 60, 100 μ m respectively.

If the FIR radiation of HII region is caused by "dirty ice" silicates with efficiency coefficient $Q_{\lambda} = 2.4 \cdot 10^4 \lambda^{-1}$ (Kunth and Sevre (1985)), where λ is wavelength in μ m, then one can obtain the dust temperature (Izotov and Izotova (1988)):

$$T_d = \frac{41.7}{\log(S_{100}/S_{60}) + 0.89}.$$
(7)

The FIR luminosity of galaxy is equal to (Fitt et al. (1988)):

$$\frac{L_{\rm FIR}}{L_{\odot}} = 3.89 \cdot 10^5 (2.58S_{60} + S_{100})d^2 \tag{8}$$

and the mass of dust is:

$$\frac{M_d}{M_{\odot}} = 0.258 d^2 S_{60} \exp\left(\frac{240}{T_d}\right).$$
(9)

The integrated characteristics of the observed galaxies in optical, far infrared and radio ranges are shown in Table 4, where $Z_{IR} = M_d/M_H$ is the relative content of the heavy elements, contained in dust, Z_{opt} is the heavy element abundance determined from the oxygen line intensities. The oxygen mass fraction is supposed to be equal to 45% of the total amount of heavy elements (Lequeux *et al.* (1979)).

As it follows from the Table 4, the dust-to-gas ratio in studied galaxies is 10-100 times smaller than the heavy element abundance, which is determined

Table 4 The integrated characteristics of the galaxies

Object	B _T	L_B/L_{\odot}	L_{FIR}/L_{\odot}	M_{II}/M_{\odot}	M_d/M_{\odot}	T _d	Zopt	Z _{IR}
UGC 4483	14.94	1.57E + 7	<1.2E + 7	7.71E+6				_
UGC 5423	14.94	1.57E + 7	2.70E + 7	6.97E+6	<1.23E+3	>35.7	5.85E-3	<1.76E-4
NGC 2366	11.46	3.87E + 8	6.47E + 7	7.39E + 8	3.04E + 3	41.2	1.50E-3	4.11E-6
VIIZw 403	14.30	2.87E + 7	<1.2E + 7	3.63E + 7			1.94E-3	-
Ho II		_	1.18E + 7	$\simeq 1E + 7$	4.51E + 3	33.0	1.80E-2	≃4.5E-4
IC 2574	11.12	5.28E + 8	2.22E + 7	8.95E + 8	4.12E + 3	33.2	7.04E-3	4.60E-6

from the spectrophotometric observations. This result is in accordance with data obtained by Kunth and Sevre (1985). In paper Kunth and Sevre (1985), the low content of dust in blue compact dwarf galaxies has been accounted for by the dust properties different from those in Galaxy. Gondhalekar *et al.* (1986) put forward two alternative explanations. The first one takes into account the intense ultraviolet radiation in the star-forming region, which inhibits the dust formation. The second one is connected with the fact, that the blue compact dwarf galaxies are young systems, in which not enough amount of dust is produced. The graphite dust grains are formed mainly in atmospheres of red giants of low and intermediate masses, the ice mantles are determined by abundances of CNO elements, which are low in studied galaxies. Only the silicate grains are formed in cooled shells of supernovae remnants and are connected with young star population.

Another possibility exists to account for the high gas-to-dust ratio in blue compact dwarf galaxies. The mass of neutral hydrogen, which is determined from the observations in radio range, corresponds to the galaxy region with size $\approx 1 \text{ kpc}$, while the star-forming region occupies the volume with radius $\approx 10^2 \text{ pc}$. If the dust grains in BCDG's are heated by a central cluster of massive stars, then their temperatures decrease with increasing of distance from the galaxy centre. The "warm" dust with temperatures $T_d \approx 30-40 \text{ K}$ is the main contributor to the FIR radiation of blue compact dwarf galaxies. If one uses the relation between the dust temperature T_d , luminosity L of central energy source, and radius r of that galaxy region where the dust is heated to the temperature T_d (Graham (1983)):

$$r = 47T_d^{-5/2}(L/L_{\odot})^{1/2},\tag{10}$$

then for the region containing the "warm" dust grains we obtain $r \approx 10^2$ pc. Hence, the high value of gas-to-dust ratio can be explained by the fact that the observations in far infrared and radio ranges are attributed to different parts of the galaxy. In addition to the foregoing, as it has been shown by Izotov *et al.* (1989), the far infrared point sources, which are located outside the HII region, may give the significant contribution to FIR radiation of the star-forming region. These point sources are probably the young stars of high and moderate luminosity surrounded by thick shells of gas and dust. In this case, the radiation in radio and far-infrared ranges is generated in different volumes too. As an example, we remember the results of the detailed surface UBV-photometry of UGC 5423 (Schmidt *et al.* (1985)). They obtained the break in the luminosity profile and in the colour distribution, and interpreted this fact as a phenomenon of starburst in the central body of a larger spheroidal component.

Both "blue" and "red" components are distinguished by their spatial extent as well as by their colours. The integral colours of UGC 5423 are $(U-B)_T = +0.1$ and $(B-V)_T = +0.25$.

5. CONCLUSION

In this paper the results of spectrophotometric study of giant HII regions in M81 group galaxies are presented, and the comparison of global characteristics of star-forming regions in optical, far infrared, and radio ranges are conducted. The

main results of the paper are as follows:

(1) The chemical composition of 9 giant HII regions is determined. The heavy element abundances in studied galaxies are 3-10 times lower than solar value and are typical for blue compact dwarf galaxies abundances.

(2) The difference between the heavy element abundances, which are determined from the observations in optical and FIR ranges, is shown to be explained not only by the special properties of dust or special conditions of dust formation in BCDG's, but rather by the fact, that radiation in far infrared and radio ranges is generated in different parts of galaxy.

References

Aller, L. J. (1984). Physics of thermal gaseous nebulae, D. Reidel Publishing Company, Netherlands. Andreasian, N. K., Burenkov, A. N. and Khachikian, E. E. (1986). Astrophysica 25, 507.

Campbell, A. (1988) Astrophys. J. 335, 644.

Davis, L. E. and Seaquist, E. R. (1983). Astrophys. J. Suppl. 53, 269.

Dufour, R. J. (1986). Publs Astron. Soc. Pacific 98, 1025.

- Fitt, A. J., Alexander, P. and Cox, M. J. (1988). Monthly Notices Roy. Astron. Soc. 233, 907.
- Gondhalekar, P. M., Morgan, D. H., Dopita, M. and Ellis, R. S. (1986). Monthly Notices Roy. Astron. Soc. 219, 505.

Graham, J. R., Meikle, W. P. S., Selby, M. J., Allen, D. A., Evans, A., Pearce, G., Bode, M. F., Longmore, A. J. and Williams, P. M. (1983). *Nature*, **304**, 709.

Huchtmeier, W. K. and Richter, O. G. (1986). Astron. Astrophys. Suppl. 63, 323.

Hunter, D. A. and Gallagher, J. S. (1985). Astrophys. J. Suppl. Ser. 58, 533.

Izotov Yu, I. (1989). Preprint of the Institute for Theoretical Physics, Ukrainian Academy of Sciences, No 17.

Izotov Yu, I., Lipovetskii, V. A., Guseva, N. G. and Stepanian, J. A. (1989). Preprint of the Special Astrophysical Observatory, USSR Academy of Sciences, No 30.

Izotov Yu, I. and Izotova Yu, I. (1988). Preprint of the Institute for Theoretical Physics, Ukrainian Academy of Sciences, No 109.

Izotov Yu, I., Guseva, N. G. and Voroshilov, V. I. (1989). Pis'ma v Astron. Zhurn. 15, 400.

Karachentseva, V. E. (1990). Pis'ma v Astron. Zh., 16, 99.

Kennicutt, R., Balick, B. and Heckman, T. (1980). Publs Astron. Soc. Pacific 93, 5.

Klein, U., Wielebinski, R. and Thuan, T. X. (1984). Astron. Astrophys. 141, 241.

Kunth, D. (1988). Preprint of Institut d'Astrophysique de Paris, No 250.

Kunth, D. (1987). Sci. Rep. Tohoku University, Eight Ser. 7, 353.

Kunth, D., Martin, J. M., Maurogordato, S. and Vigroux, L. (1988). Astron. Astrophys. 204, 10.

Kunth, D. and Sevre, F. (1985). Star-forming dwarf galaxies and related objects, ed. Frontieres, Paris, p. 331.

Lequeux, J., Levy, M. and Vidal-Madjar, A. (1982). Diffuse Matter in Galaxies, D. Reidel Publishing Company, Netherlands, p. 220.

Lequeux, J., Peimbert, M., Rayo, J. F., Serrano, A., and Torres-Peimbert, S. (1979). Astron. Astrophys. 80, 155.

Loose, H. H. and Thuan, T. X. T. (1985). Star-forming galaxies and related objects, ed. Frontieres, Paris, p. 73.

McCall, M. L., Rybski, P. M. and Shields, G. A. (1985). Astrophys. J. Suppl. 57, 1.

Pagel, B. E. J., Edmunds, M. G., Blackwell, D. E., Chun, M. S., and Smith, G. (1979). Monthly Notices Roy. Astron. Soc. 189, 95.

Sandage, A. R. and Tamman, G. A. (1976). Astrophys. J. 210, 7.

Schmidt, R., Richter, G. M. and Karachentseva, V. E. (1985). Astron. Nachr., Bd. 306, 257.

Silk, J., Wyse, R. F. G. and Shields, G. A. (1987). Astrophys. J. 322, N2, L59.

Tully, R. B., Boesgaard, A. M., Dyck, H. M. and Schempp, W. V. (1982). Astrophys. J. 246, 38.

Whitford, A. E. (1958). Astrophys. J. 63, 201.

Zamorano, J. and Rego, M. (1986). Astron. Astrophys. 170, 31.

Zamorano, J. and Rego, M. (1985). Astron. Astrophys. Suppl. 62, 173.